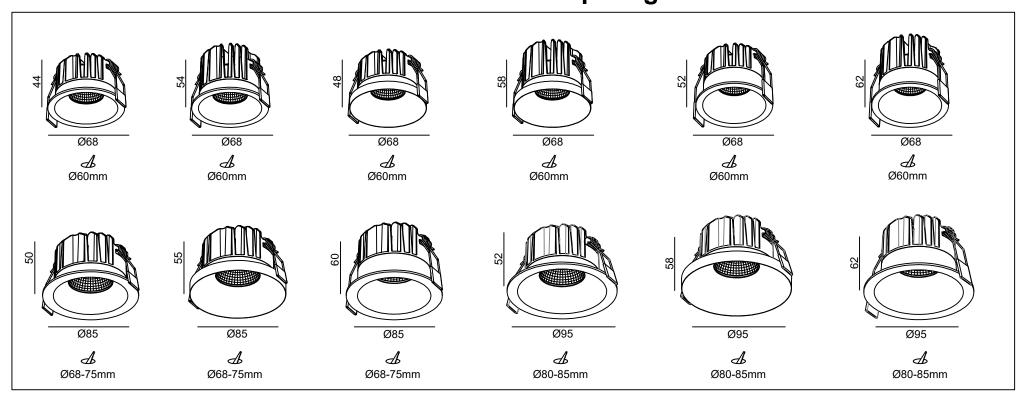
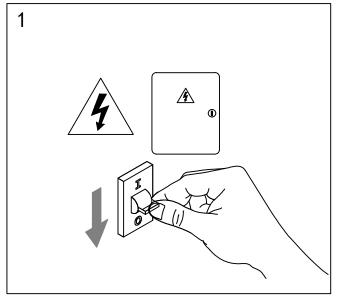
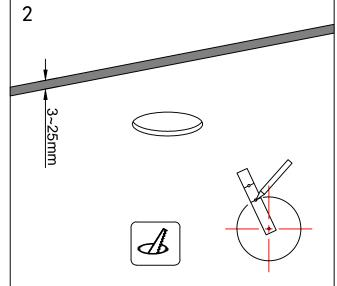
Installation instructions

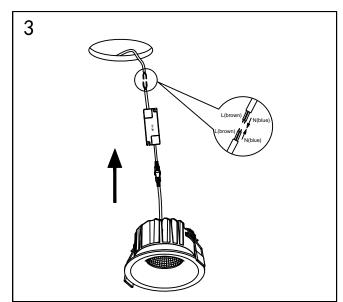
LED embedded spot lights

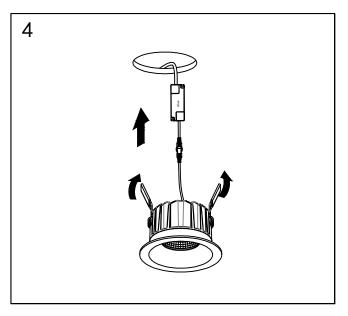


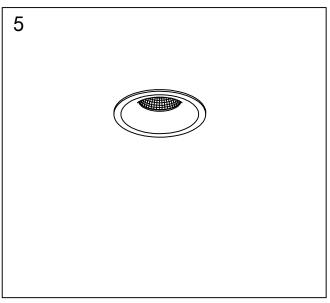
Installation steps

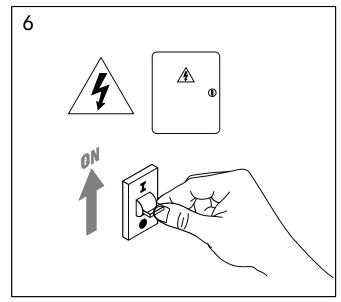














Warning, danger of electric shock

- 1. Installation must be done by professional electrician.
- 2. Please ensure the power has been cut off before installation, in order toprevent the electric shock, make sure the power supply that can't be resumedby anybody before the job done.
- 3. Y-type connection; If the external flexible cable or cord of the lamp is damaged, the cord shall be replaced by the manufacturer or its service agent or a person with similar qualification to avoid danger.
- 4. Non user replacement light source: "the light source in this lamp shall be replaced by the manufacturer or its service agent or a person with similar qualification."
- 5. It is not allowed to install this lamp on the ceiling that is vulnerable to damage and deformation. The recommended installation thickness shall be subject to the actual model.
- 6. Warm tip: "do not apply paint and other coatings on the product surface during installation".













